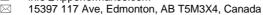
# Product Data Sheet

1-855-276-5772 or 780-702-7577

info@kpperformance.com





### **KP-11PDFX-3**

0.9M | 3 FT HIGH PERFORMANCE PARABOLIC ANTENNA, DUAL POLARIZED, 10.7-11.7GHZ

- High Performance ETSI Class 3 | FCC Cat. A Parabolic Antennas Excellent performance for a wide range of point-to-point applications
- Fully Preassembled at the Factory Simplifies installation onsite and guarantees "factory tested" quality
- Heavy-duty hardware survives 250km/h

### **Electrical Specification**

Frequency Band	MHz	10.7-11.7		
Gain (Low   Mid   High)	dBi	38.1   38.5   39.0		
Polarization		Dual		
Horizontal HPBW	Degree	2.1		
Vertical HPBW	Degree	2.1		
Front-to-Back Ratio @ 180°±30°	dB	62		
Cross-polarization Ratio over HPBW	dB	30		
VSWR		1.5 typ   1.8 max		
Return Loss	dB	14 typ   11 max		
Port-to-Port Isolation	dB	30 typ   24 max		
Max. Input Power per Port	W	100		
Impedance	Ohms	50		

#### **Mechanical Specifications**

Diameter, nominal	3ft   0.9m	Antenna Color	White
Antenna Input	2 x N-type Female	Radome Material	UV resistant ABS
Temperature Range	-40° to +60° C	Wind Speed Operational	145 km/h   90 mph
Fine Azimuth Adjustment	+ / - 10 degrees	Wind Speed Survival	250 km/h   155 mph
Fine Elevation Adjustment	+ / - 10 degrees	Wind Load, Axial (FA)	1792 N   403 lbs
Mounting Pipe Diameter	2 – 4.5 in   5.1 – 11.4 cm	Wind Load, Side (FS)	890 N   200 lbs
Net Weight	75 lbs   34.1 kg	Twisting Moment (MT)	344 ft-lbs   466 Nm

#### **Regulatory Compliance**

FCC	Part 101 Cat. A	Industry Canada Compliance	SRSP310.7 B
ETSI	302217 R1 C3	RoHS-compliant	Yes

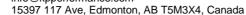
#### **Shipping Information**

Package Type	Cardboard	Dimensions, L x W x H	47 x 28 x 48in   119 x 71 x 122 cm
Gross Weight	143 lbs   69.8 kg	Shipping Volume	36.56 cu ft   1.04 cu m

# Product Data Sheet

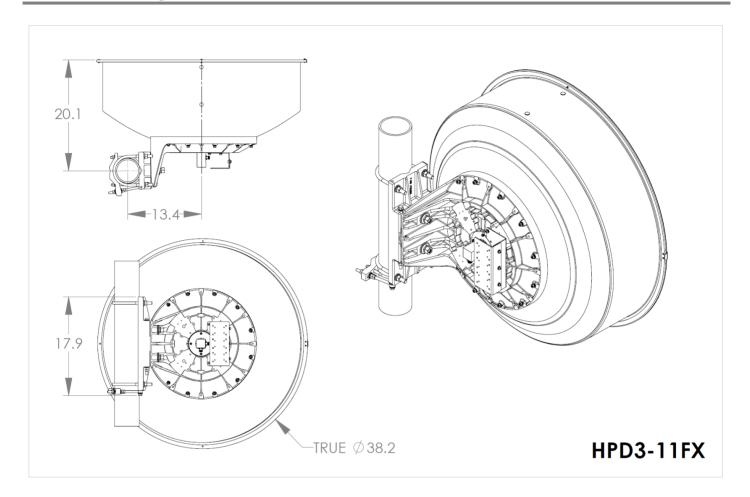
1-855-276-5772 or 780-702-7577

info@kpperformance.com





#### **Mechanical Drawings**



#### **Appendix**

HPBW: Average and variation of the antenna's 3dB beamwidth (half power beamwidth) in its horizontal (Azimuth) or vertical (Elevation) pattern. Gain: Antenna's average gain and variation in each frequency band.

Front to Back Ratio @  $180^{\circ}\pm30^{\circ}$ : Difference between the antenna's maximum gain and the maximum gain in the antenna's back lobe over  $\pm30^{\circ}$  angles. Cross-polarization Ratio over HPBW (dB): Maximum difference between the co-polarization and cross-polarization gain across the sector's HPBW.

Wind load, Axial: Front loading on the mast at survival wind speed.

Wind load, Side: Side loading on the mast at survival wind speed.

Twisting Moment: Rotational loading on the mast at survival wind speed..